AcuRev 2000

Multi-Circuits Networked Multifunction Power Energy Meter

Smart Monito

٢

■ L2 ■ L3 ■ L4

AFFIEVERGY

IR





ACCUENEDEY Transformer Module

AcuRev 2000

Multi-Circuits Networked Multifunction Power and Energy Meter

- IEC and ANSI Revenue Grade Accuracy Measurement Standard
- Comply to IEC 62053-22 Measurement Standard
- Support up to 18 Individual Channels for Energy Measurement
- Advanced Power Quality Analysis for each Circuits
- Onboard Datalogging Enables Historical Trending Analysis
- Multiple communication ports and protocols for local and remote monitoring
- Split core CT and flexible Rogowski coil options provides perfect solution to Retrofit and New projects
- Extended Power Supply (100 415 Vac)
- Data (Pulse) Collection from Water and Gas Meter
- Built-In Serial, Ethernet and WIFi Com
- Modbus, HTTPs Webserver, HTTPs and FTP Data Post
- Image: Free Cloud metering data stora
- NEW BAC

DESCRIPTION

The AcuRev 2000 Series provides a compact and robust metering solution to multi-tenant submetering/billing and high density metering points applications. The unit performs real-time metering, measures energy consumption, multi-tariff time-of-use (TOU) and monitors power quality for 18 single phase circuits or 6 three phase circuits. The versatility of The AcuRev 2000 series meters are ideal for multi-tenants submetering such as office buildings, apartments, condominiums, shopping malls, data centers and other multiuser environments. Advanced communications options including serial via Modbus RS485, Modbus via ethernet, Wi-Fi, BACnet IP, I/O, and infrared communications provide for extensive reliable data exchange.

The AcuRev 2000 series meters monitors up to 18 circuits/channels/tenants in a single unit. Multiple units can be connected together to meter unlimited number of circuits.

BENEFITS

The AcuRev 2000 series meters provide complete tenant sub-metering/billing and energy management solutions that benefit users by providing:

- Accurate energy reading for billing for multiple tenants
- Identify cost-saving opportunities by viewing the complete picture of energy usage, with detailed consumption historical trending data down to each circuits
- Identify high demand window and locate saving opportunities
- Verify utility bills to avoid overcharge by using revenue grade and accurate meters.

Variety of Flexible Installations and configurations for new and retrofit projects:

- 9 or 18 circuits input options so no circuits will be left empty
- Multiple current input and CT options:
 - High accuracy, low cost split core 333mV CTs are compact and effective for simple clamp-on installation- no shoring block and power shutdown is needed during installation
 - High accuracy, flexible Rogowski coil CTs offer a versatile solution for large or irregular cables and busbars no shoring block and power shutdown is needed during installation
- Display can be either built-in or remote depending on the installation environment
- Direct voltage measurement of up to 690Vac L-L/400Vac L-N for electrical distribution systems
- Wide range in power supply thus no control transformer is required
- Built-in communication including ethernet enables simple connections with existing networks.

APPLICATIONS

- Submetering in:
 - Commercial Complex/Mall
 - Apartment/Condominiums
 - Hospitals/Public Services
 - Hotels/Office Buildings
 - Tenant Submetering/Billing
 - Data Centers
 - LEED Projects
- Branch Circuits Monitoring
- Energy Management Systems
- Industrial and Utilities Applications
- Railway and Subway Systems





AcuRev 2000 Series Meter

Functions and measuring parameters for the two AcuRev 2000 series meters (AcuRev 2020 - multifunction energy meter) are listed below:

	Function	Parameter	AcuRev2020
	Energy	Ep	•
ENERGY	Reactive Energy	Eq	•
	Apparent Energy	Es	•
TIME OF USE	4 Tariffs, 14 Schedules	TOU	•
POWER DEMAND	Power Demand	Demand_P	•
FOWER DEMAND	Peak Power Demand	Demand_P_max	•
CURRENT DEMAND	Current Demand	Total and each circuit	•
	Peak Current Demand	Total and each circuit	•
	Phase Voltage	V1,V2,V3	•
	Line Voltage	V12,V23,V31	•
	Current	Total and each circuit	•
REAL TIME METERING	Power	Total and each circuit	•
REAL HIME METERING	Reactive Power	Total and each circuit	•
	Apparent Power	Total and each circuit	٠
	Power Factor	Total and each circuit	٠
	Frequency	F	•
	Total Harmonic Distortion	THD*	٠
	Individual Harmonics	2nd ~ 31st (Voltage and Current)*	٠
POWER QUALITY	Current K Factor	KF	٠
FOWER QUALITY	Voltage Crest Factor	CF	•
	Voltage Unbalance	U_unbl	•
	Current Unbalance	I_unbl	•
TIME	Real Time Clock (Year, Month, Date, Hour, Minute, Second)		•
ALARMING	Over/Under Limit Alarming		٠
DATA LOGGING	8MB Memory		•
DATA LUGGING	4GB Memory		Web Option
	Infrared		•
COMMUNICATION	RS485 Modbus(R)-RTU		•
PORT	Ethernet Modbus(R)-TCP, HTTP, BACnet-IP, SMTP, SNTP, SNMP		Web Option
	WiFi		Web Option
	2 Channel Pulse Output, Second Pulse, Demand Cycle		•
I/O OPTION	8 Channel Digital Input with 15Vdc Power Supply		•
DISPLAY	Screen Display		•

*This function not available with the "RCT" current option

FEATURES

Metering

- Energy: Active (kWh), reactive (kVAR) and apparent (kVA).
- Compliance with ANSI C 12.20 class 0.5; IEC62053-22 Class 0.5s
- Real-time RMS Metering: line and phase voltage, current for each circuit
- Power and Power Factor: Active (P), Reactive (Q), Apparent (S), Power Factor
- Demand and peak demand: Power and current demand for total and each circuits, 0-30 minutes window configurable.

Multi-tariff Time of Use (TOU)

TOU can be used according to different regional billing requirements. AcuRev 2000 series meters support up to 4 tariffs (sharp, peak, valley, normal), 14 schedules, 14 segments, weekends and 10-year holiday settings.

Data Logging

Energy, real-time metering, power quality and I/O data can be stored in the onboard, non-volatile memory.

E.g. capacity of onboard datalogging energy data is every 15 minutes for 3 phase system is 3.2 years.

Logged information can be retrieved via serial connection or remotely by ethernet as Excel, CSV or text format for historical trending and system analysis.

Over/Under Limit Alarms

Ten limit alarms can be assigned to various conditions. The alarming function effectively alarms and protects by sending out alarms such as light or buzzer and automatically shutting down equipments. For example, the alarm can be configured as peak demand, current or power quality.

Input/ Output (I/O)

AcuRev 2000 series meters are built with 8 digital inputs (DI), and 2 digital outputs (DO) to easily integrate other metering data and control in a single unit.

8 digital inputs: 8 dry contact inputs are designed to count pulses from water meter, gas meters and other devices with pulse output. This integration provides complete energy data to energy management and information reporting system. Digital inputs can also be configured to monitor switch status.

2 Digital Outputs: Two DOs can be used to send out pulses on energy data if energy management system requires pulse counting for data collection.

Power Quality Analysis

Power quality is essential to industrial and commercial electrical distribution system where monitoring and analyzing will help protecting the investment on sensitive equipments.

AcuRev 2000 series meters provides power quality parameters such as voltage and current THD, individual voltage and current harmonics up to 31st order, voltage crest factor, current K factor, voltage and current unbalance . These parameters are monitored real-time and logged in AcuRev 2000 series meters.

Communication Protocols

- Built-in Standard Modbus-RTU via RS485
- Ethernet
- WIFI

- Modbus-TCP/IP
- HTTPs Webserver
- HTTP/HTTPs Post
- BACnet-IP
- FTP Post
 - D
- SNMP
- SNTP

SMTP

Built-in secure and encrypted HTTPs Webserver provides reading and configuration access from any device



DIMENSIONS



Meter Base (with built-indisplay)

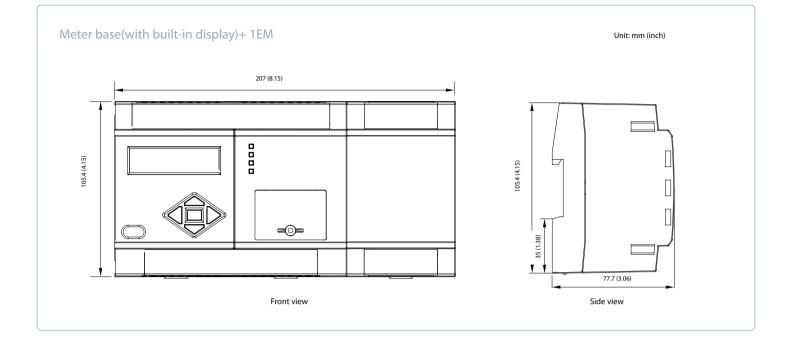


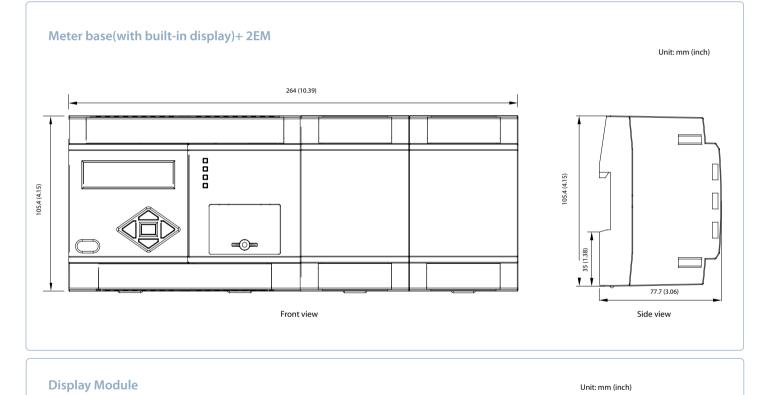
EM Module

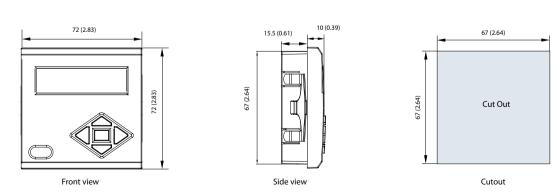


Remote Display

Туре	Products
9 Circuits External CT Meter	Meter base (with built-in display)+ 1EM
18 Circuits External CT Meter	Meter base (with built-in display)+ 2EM
Remote Display	



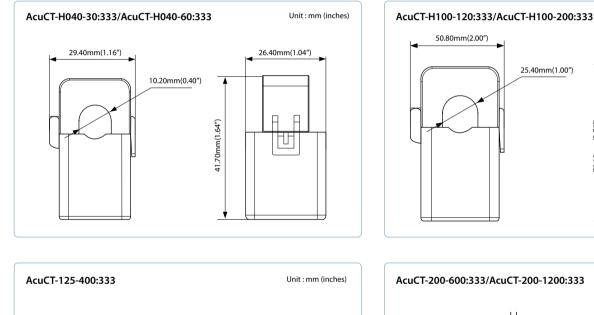


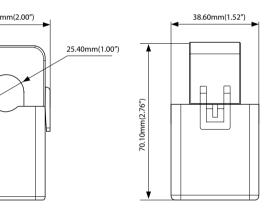


Display Module is designed with flexibility in mind, it can be installed together with the base unit or can be mounted on a panel.* * (when ordered as a separate module. Please see ordering information for details).

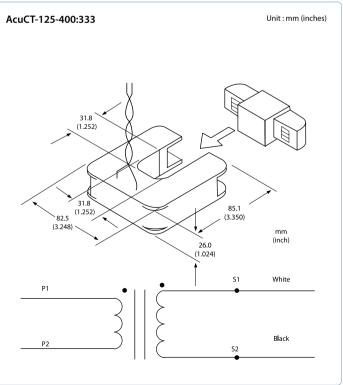
Split core CTs

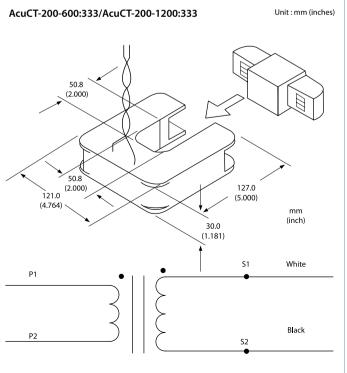




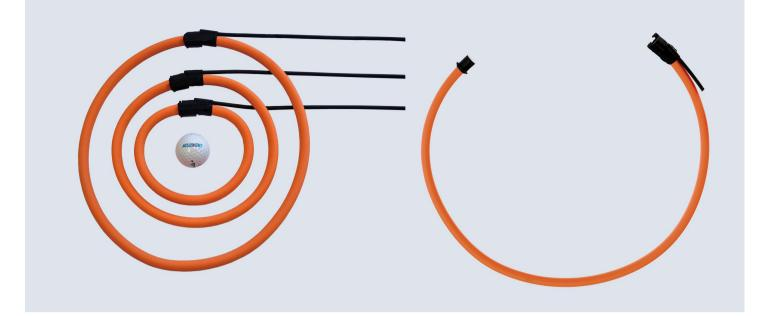


Unit : mm (inches)



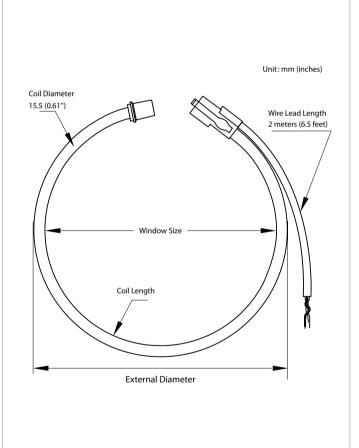


ROGOWSKI COIL



Accuenergy's flexible Rogowski coil is designed for use where regular solid or split core current transformers cannot fit, and is ideal for power quality monitoring such as harmonics. Advantages of the Rogowski coil include; high accuracy, wide measurement and frequency range with no additional integrator or power supply needed.

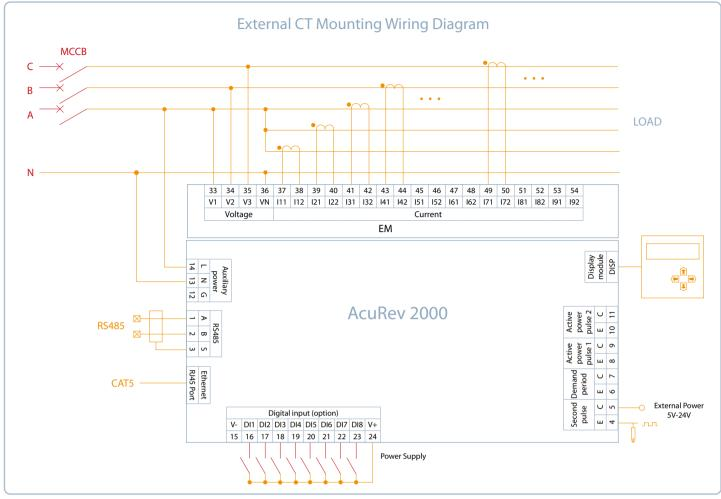
	Specification
Window Size	106mm (4.17"), 178mm (7.01"),
	271mm (10.67''), 369mm (14.53'')
Length of Coil	400mm (15.75"), 600mm (23.62"),
	900mm (35.43''), 1200mm (47.24'')
Current Input Ranges*	5A-1200A
	12.5A-3000A
	25A-6000A
	50A-12000A
	250A-50000A
Frequency Range	20Hz - 5kHz
Accuracy	0.5% at any point
Lead	White-Positive, Brown-Negative, Bare-Shield; 24AWG
Polarity	Arrow Towards Load (Current Flow Direction)
Operating Temperature	-20°C - 70°C
Temperature Drift	+/- 0.07% Within Operating Temperature Range
Material	Orange Thermoplastic Rubber, Flame Retardant UL 94 V-0 Rated
Dielectric Strength	7400Vac @ 50/60Hz for 1 Minute



Dimensions mm (Inch)	RCT16	RCT24	RCT36	RCT47
Window Size	106 (4.17")	178 (7.01")	271 (10.67")	369 (14.53'')
Coil Length	400mm (15.75'')	600mm (23.62'')	900mm (35.43'')	1200mm (47.24'')
External Diameter	143 (5.63'')	207 (8.13")	302 (11.89")	398 (15.66'')
Coil Diameter	15.5 (0.61")			
Wire Lead Length	2 meters (6.5 feet)			

*Note: Listed ranges are standard input ranges, for any other current input ranges please contact Accuenergy.

TYPICAL WIRING



SPECIFICATIONS

MEASURE				
Parameter	Accuracy ± (%rdg)	Range		
kWh	0.5s	0~999999.9kwh		
V	0.5%	10~400V		
I	0.5%	5mA~10000A		
Р	0.5%	4000.0kW		
Q	0.5%	4000.0kvar		
S	0.5%	4000.0kVA		
PF	0.5%	-1.000~1.000		
Freq	0.2%	45~65Hz		
Active Power Demand	0.5%	4000.0kW		
Current Demand	0.5%	5mA~10000A		
Harmonic	1%	0~100%		
Unbalance	1%	0~100%		
Meter Running Time		0~999999.9 hours		

	IO
Digital Input (DI)	
Input Style	Dry node
Input Current (MAX)	2mA
Input Voltage Range	15~30V
Start Voltage	12V
Stop Voltage	10V
Pulse Frequency (MAX)	100Hz, 50% Duty cycle
SOE Resolution	2ms
Auxiliary Power of DI	
Output Voltage	24VDC
Rated Power	1W
Digital Output (DO) (Photo)-MOS)
Voltage Range	0~250Vac/dc
Load Current	100mA (Max)
Output Frequency	25Hz, 50% Duty Ratio (20ms ON, 20ms OFF)
Isolation Voltage	2500Vac
OI	PERATING ENVIORNMENT
Operation temperature	-25°C~ 70°C
Storage temperature	-40°C~ 85°C
Slorage lemperature	-40 C~ 85 C
Humidity	-40 C~ 85 C 5%~95% non-condensing
5 .	
Humidity	5%~95% non-condensing
Humidity	5%~95% non-condensing 3000m

INPUT

Voltage Input

Nominal Full Scale Withstand Input Impedance Metering Frequency Burden 400Vac L-N,690Vac L-L 1500Vac continuous, 2500Vac, 50/60Hz for 1 minute 2Mohm per phase 45Hz~65Hz <0.2VA

Current Inputs (Each Char	nnel)		
333mV Option		RCT Option	
Nominal Current Metering Range Pickup Current Withstand Burden Accuracy	1A(333mV) 0~1.2A 5mA 20Arms Continuous, 0.1% of Nominal 0.05VA (Typical) @ 5Arms 0.5% Full Scale	Nominal Current Metering Range Pickup Current Withstand Burden Accuracy	1A(100mV Rope-CT), 0~1.2A 5mA, 20Arms Continuous, 0.1% of Nomina 0.05VA (Typical) @ 5Arms 0.5% Full Scale
	MEASUREMEN	r standard	
Measurement Standard	IEC 62053-22 (Class 0.5s) ANSI C12.20 (Class 0.5)		

Environment Standard	IEC 60068-2
Safety Standard	IEC 61010-1, UL 61010-1

ORDERING INFORMATION

AcuRev 20	000 Model	Current Input	Communication option	Display
Ordering Number		-	-	-
Ordering Example	2020	- 2EM	- WEB	- D
	2020: Real-time Metering and advanced Power Quality datalogging meter	1EM: 9 circuits with external CT-333m ¹ secondary input	/ Mod: RS485 only	D: Built-in Display
		2EM: 18 circuits with external CT-333n secondary input	NV WEB: Ethernet, WIFI and RS485	E: External remote display
		1EM-RCT: 9 Circuits with flexible Rogo coil input	wski	
		2EM-RCT: 18 circuits with flexible Roge coil input	owski	

Note: 1. Accuenergy suggests using USB-RS485 converter for configuration, and 3 CTs per three phase circuits.

2.All fields must be completed to create a part number.

Additional Accessories:

Communication converter: USB-RS485 (USB to RS485 converter)

Certificate of Calibration: Part #-NIST (Certificate of Calibration with NIST traceable test and calibration data)

Split core CT ordering information:

Part Number	Window Size (Diameter in inches)	Rated Input
AcuCT-H040-30:333	Hinged 0.4"	30A
AcuCT-H040-60:333	Hinged 0.4"	60A
AcuCT-H100-120:333	Hinged 1"	120A
AcuCT-H100-250:333	Hinged 1"	250A
AcuCT-125-400:333	Square 1.25"	400A
AcuCT-200-600:333	Square 2"	600A
AcuCT-200-1200:333	Square 2"	1200A

Note: Please contact Accuenergy if CTs in other sizes and ratios are needed.



For more split-core CT size and ratio options, visit: https://www.accuenergy.com/split-core-ct



Accuenergy Inc. Los Angeles - Toronto - Pretoria

North America Toll Free: 1-877-721-8908 Web: www.accuenergy.com Email: marketing@accuenergy.com

